



ZXMR-UPLD132 Series

SMBB HALF-CELL N-Type Monofacial Double Glass Monocrystalline PV Module

590-620W

22.95%

0.40%

POWER RANGE

MAXIMUM EFFICIENCY

YEARLY DEGRADATION



12 YEARS PRODUCT WARRANTY









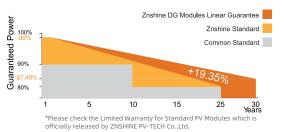
IEC 61215/IEC 61730

ISO 14001: Environmental Managerment System

ISO 9001: Quality Managerment System

ISO45001: Occupational Health and Safety Managerment System

*As there are different certification requirements in different markets, please contact your local znshine sales representative for the specific certificates applicable to the products in the region in which the products are to be used



KEY FEATURES-



Excellent Cells Efficiency

SMBB technology reduce the distance between busbars and finger grid line which is benefit to power increase.



Better Weak Illumination Response

More power output in weak light condition, such as haze, cloudy, and early morning.



Anti PID

Ensured PID resistance through the quality control of cell manufacturing process and raw materials.



Adapt To Harsh Outdoor Environment

Resistant to harsh environments such as salt, ammonia, sand, high temperature and high humidity environment.



TIER 1

Global, Tier 1 bankable brand, with independently certified advanced automated manufacturing.

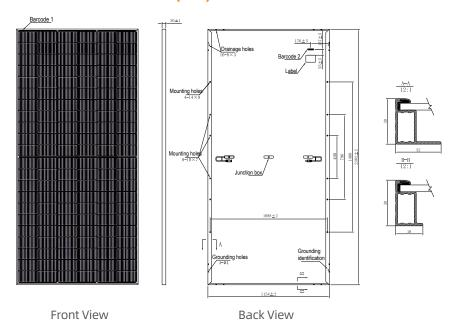


Excellent Quality Managerment System

Warranted reliability and stringent quality assurances well beyond certified requirements.

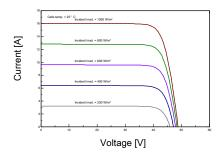


DIMENSIONS OF PV MODULE(mm)

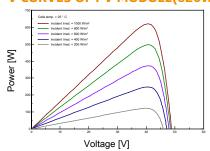


^{*}Remark: customized frame color and cable length available upon request

I-V CURVES OF PV MODULE(620W)



P-V CURVES OF PV MODULE(620W)



ELECTRICAL CHARACTERISTICS | STC*

MECHANICAL DATA

Nominal Power Watt Pmax(W)*	590	595	600	605	610	615	620	Solar cells	N-type Monocrystalline, Rectangular cells
Maximum Power Voltage Vmp(V)	39.70	39.90	40.10	40.30	40.50	40.70	40.90	Cells orientation	132 (6×22)
Maximum Power Current Imp(A)	14.87	14.92	14.97	15.02	15.07	15.12	15.17	Module dimension	2382×1134×30mm (With Frame)
Open Circuit Voltage Voc(V)	47.60	47.80	48.00	48.20	48.40	48.60	48.80	Weight	33±1.0 kg
Short Circuit Current Isc(A)	15.74	15.79	15.84	15.89	15.94	15.99	16.04	Glass	2.0 mm+2.0mm, High Transmission, AR Coated Heat Strengthened Glass
Module Efficiency (%)	21.84	22.03	22.21	22.40	22.58	22.77	22.95	Junction box	IP 68, 3 diodes
The data above is for reference only and the actual data is in accordance with the pratical testing STC (Standard Test Condition): Irradiance 1000W/m³. Module Temperature 25±2°C. AM 1.5				ing		Cables	4 mm² 1200mm (With Connectors)		

^{*}Measuring uncertainity: ±3%, all the electrical characteristics such as Power, Im, Vm and FF are within ±3% tolerance.

Connectors* MC4-EVO2 compatible

ELECTRICAL CHARACTERISTICS | NMOT

Maximum Power Pmax(Wp)	449.00	452.70	456.40	460.10	463.80	467.60	471.30
Maximum Power Voltage Vmp(V)	37.20	37.40	37.60	37.80	38.00	38.20	38.30
Maximum Power Current Imp(A)	12.06	12.10	12.14	12.18	12.21	12.25	12.29
Open Circuit Voltage Voc(V)	45.10	45.30	45.50	45.70	45.90	46.00	46.20
Short Circuit Current Isc(A)	12.70	12.74	12.78	12.82	12.86	12.90	12.94
*NMOT: Irradiance 800W/m² Ambient Temperature 20°C AM 1.5 Wind Speed 1m/s							

PACKAGING CONFIGURATION*

Piece/Box	36
Piece/Container(40'HQ)	720

*Customized packaging is available upon request

TEMPERATURE RATINGS WORKING CONDITIONS

NMOT	44°C ±2°C	Maximum system voltage	1500 V DC
Temperature coefficient of Pmax	(-0.28±0.028)%/°C	Operating temperature	-40°C~+85°C
Temperature coefficient of Voc	-0.23%/℃	Maximum series fuse	25 A
Temperature coefficient of Isc	0.045%/℃	Front Side Maximum Static Loading	Up to 5400 Pa
		Rear Side Maximum Static Loading	Up to 2400 Pa

^{*}Remark: Do not connect Fuse in Combiner Box with two or more strings in parallel connection

^{*}STC (Standard Test Condition): Irradiance 1000W/m², Module Temperature 25±2°C, AM 1.5

^{*}Please refer to regional datasheet for specified connector

^{*}Remark: Electrical data in this catalog do not refer to a single module and they are not part of the offer.

They only serve for comparison among different module types.

^{*}Caution:Please be kindly advised that PV modules should be handled and installed by qualified people who have professional skills and please carefully read the safety and installation instructions before using our PV modules.